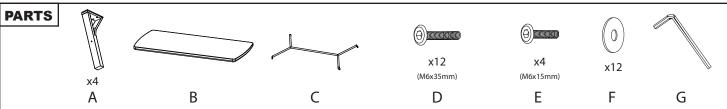
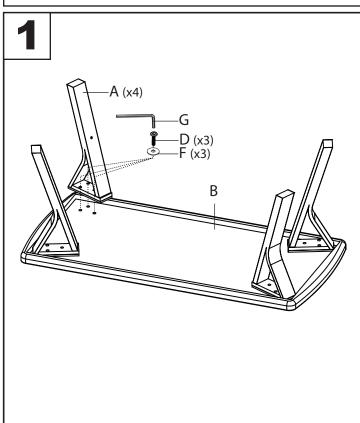
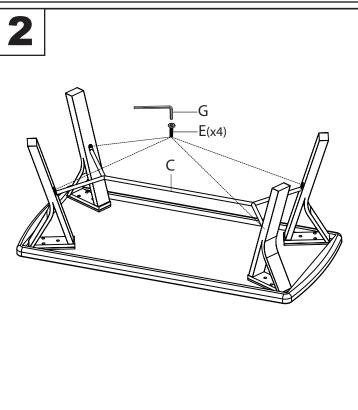
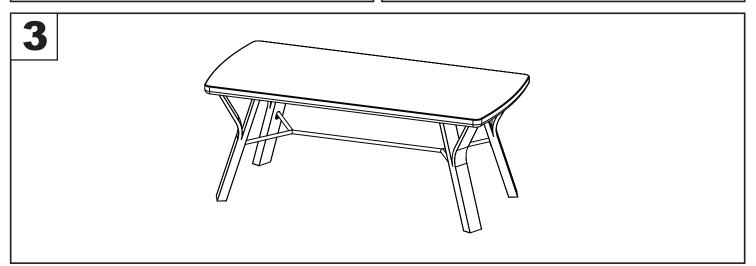
## **Folia Coffee Table**

Part # T16-FOLIA XX 24-0717









## **⚠ WARNING:TABLE**

- Read all instructions carefully and completely before assembly and use. Retain for future reference. Keep plastic bags and small parts away from children. Periodically check for loose Periodically check for loose hardware; retighten as necessary.
- For residential (non-commercial) use only.
- DO NOT stand on product. Use only for intended table purpose.
- Max weight limit 150 lbs.
- - www.LumiSource.com

DO NOT use product if any component becomes damaged.

• DO NOT use power tools to assemble OR overtighten hardware.